





S1W General Purpose Rectifier



Features

- Glass passivated die construction
- High surge current capability
- Cases: Molded plastic
- This is a Pb Free Device
- All SMC parts are traceable to the wafer lot
- Additional testing can be offered upon request

Circuit Diagram

Applications



Rectifier

Maximum Ratings and Electrical Characteristics @T_A=25°C unless otherwise specified

Characteristic	Symbol	S1W	Units
Peak Repetitive Reverse Voltage Working Peak Reverse Voltage DC Blocking Voltage	V _{RRM} V _{RWM} V _R	1600	V
Maximum RMS voltage	V _{RMS}	1120	V
Average Rectified Output Current 60HZ Half-sine wave, Resistance load, T∟=130℃	lo	1	А
Non-Repetitive Peak Forward Surge Current 8.3ms Single half sine-wave superimposed on rated load (JEDEC Method)	I _{FSM}	35	A
Forward Voltage @ I _F = 1.0 A	VF	1.1	V
Peak Reverse Current @T _A = 25°C At Rated DC Blocking Voltage @T _A = 125°C	I _{RM}	5 200	μA
Typical Junction Capacitance(Note1)	Сл	14	pF
Typical Thermal Resistance Junction to Lead (Note 2)	R _{θJL}	22	°C/W
Typical Thermal Resistance Junction to Ambient (Note 2)	R _{θJA}	95	°C/W
Operating and Storage Temperature Range	T _J ,T _{STG}	-55 to +150	°C

Note: 1. Measured at 1MHz and applied reverse voltage of 4.0V D.C.

2. Thermal resistance from junction to ambient and from junction to lead mounted on P.C.B. with 0.2" x 0.2" (5.0 mm x 5.0 mm) copper pad areas.

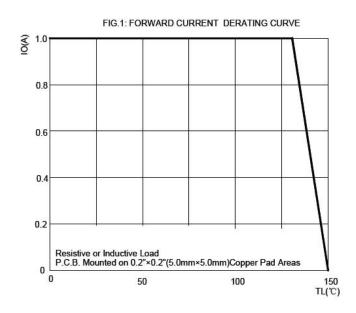
- China Germany Korea Singapore United States
 - http://www.smc-diodes.com sales@ smc-diodes.com •

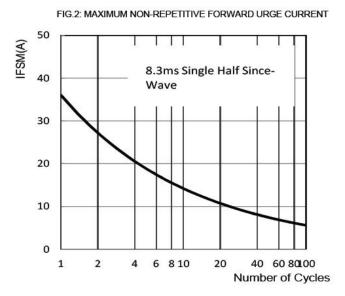


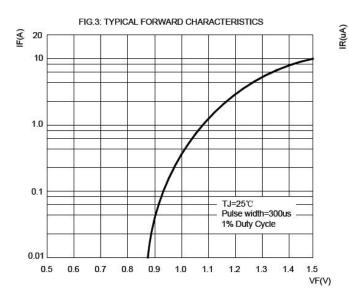


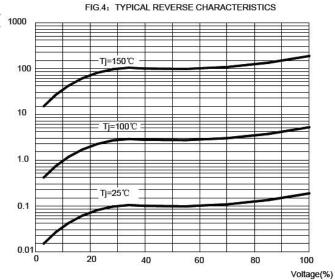


Ratings and Characteristics Curves









[•] China - Germany - Korea - Singapore - United States •

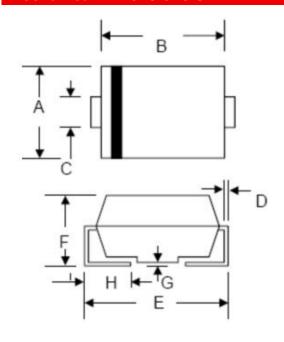
[•] http://www.smc-diodes.com - sales@ smc-diodes.com •







Mechanical Dimensions SMA



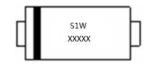
SYMBOL	Millimeters		Inches	
STIVIBUL	Min.	Max.	Min.	Max.
Α	2.40	2.84	0.094	0.112
В	3.99	4.75	0.157	0.187
С	1.05	1.70	0.041	0.067
D	0.15	0.51	0.006	0.020
E	4.80	5.66	0.189	0.223
F	1.90	2.95	0.075	0.116
G	0.05	0.203	0.002	0.008
Н	0.76	1.52	0.030	0.600

Ordering Information

Device	Package	Shipping
S1W	SMA (Pb-Free)	5000pcs / reel

For information on tape and reel specifications, including part orientation and tape sizes, please refer to our tape and reel packaging specification.

Marking Diagram

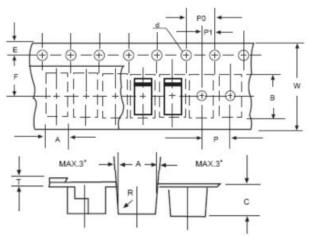


Where XXXXX is YYWWL

S = Device Type 1 = Forward Current (1A) W = Reverse Voltage (1600V)

YY = Year WW = Week L = Lot Number

Carrier Tape Specification SMA



SYMBOL	Millimeters		
STIVIBUL	Min.	Max.	
Α	2.97	3.17	
В	5.70	5.90	
С	2.32	2.52	
d	1.40	1.60	
E	1.40	1.60	
F	5.60	5.70	
Р	3.90	4.10	
P0	3.90	4.10	
P1	1.90	2.10	
Т	0.25	0.35	
W	11.80	12.20	

- China Germany Korea Singapore United States •
- http://www.smc-diodes.com sales@ smc-diodes.com •







DISCLAIMER:

- 1- The information given herein, including the specifications and dimensions, is subject to change without prior notice to improve product characteristics. Before ordering, purchasers are advised to contact the SMC Diode Solutions sales department for the latest version of the datasheet(s).
- 2- In cases where extremely high reliability is required (such as use in nuclear power control, aerospace and aviation, traffic equipment, medical equipment, and safety equipment), safety should be ensured by using semiconductor devices that feature assured safety or by means of users' fail-safe precautions or other arrangement.
- 3- In no event shall SMC Diode Solutions be liable for any damages that may result from an accident or any other cause during operation of the user's units according to the datasheet(s). SMC Diode Solution assumes no responsibility for any intellectual property claims or any other problems that may result from applications of information, products or circuits described in the datasheets.
- 4- In no event shall SMC Diode Solutions be liable for any failure in a semiconductor device or any secondary damage resulting from use at a value exceeding the absolute maximum rating.
- 5- No license is granted by the datasheet(s) under any patents or other rights of any third party or SMC Diode Solutions.
- 6- The datasheet(s) may not be reproduced or duplicated, in any form, in whole or part, without the expressed written permission of SMC Diode Solutions.
- 7- The products (technologies) described in the datasheet(s) are not to be provided to any party whose purpose in their application will hinder maintenance of international peace and safety nor are they to be applied to that purpose by their direct purchasers or any third party. When exporting these products (technologies), the necessary procedures are to be taken in accordance with related laws and regulations..